Riverside

info@riverside-furniture.com

Intrigue Dining Room

Assembly Instructions

Made in Viet Nam

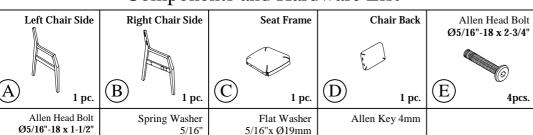


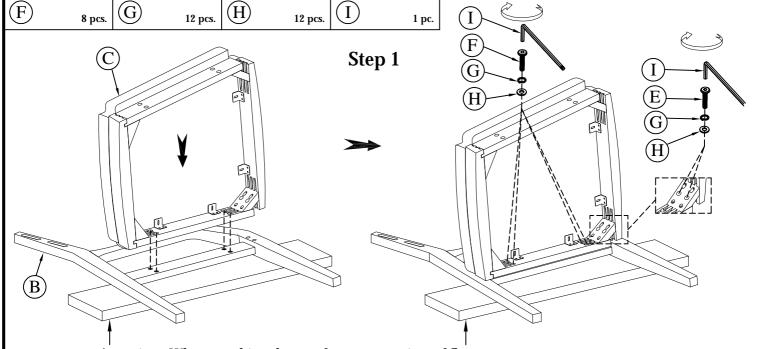
39358 Uph Arm Chair 2in

Warning:

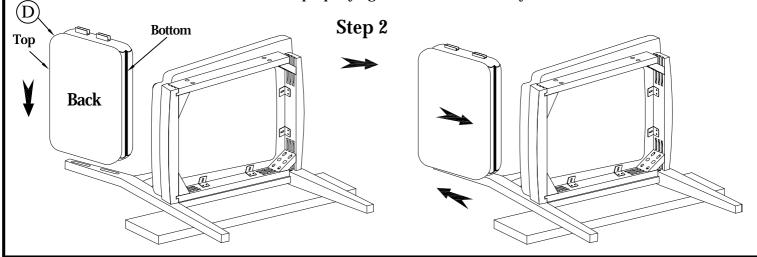
- Be sure to check all packing material carefully for small parts, which may have come loose inside the carton during shipment.
- To prevent possible scratches and damage, this furniture must be assembled on a soft surface such as a blanket or carpet.

Components and Hardware List





Attention: When attaching the seat frame, use a piece of flat Styrofoam from the packaging, placing it under the side assembly to assist in creating a gap between the floor and the seat cushion. This will allow the seat frame to properly tighten to the end assembly.



Riverside

Intrigue Dining Room

Made in Viet Nam

Page 2 of 2

39358 - Uph Arm Chair 2in

: info@riverside-furniture.com

Assembly Instructions

